
DRIVEWAY RIDE OUT

Bicyclist rides out of residential driveway and is hit by passing car. 1 in 5 crashes involve vision obstruction for motorist




- % of car/bike crashes: 5%

Bicyclist age:
 < 10 yrs: 55%
 10-14 yrs: 30%

- Daylight 70% est.
- Sight obstructions: Parked car: 11% Other: 10%

MIDBLOCK RIDE OUT

Bicyclist rides into roadway from off-road and is hit by passing car. 20% involves vision obstruction for motorist; 8% at curve

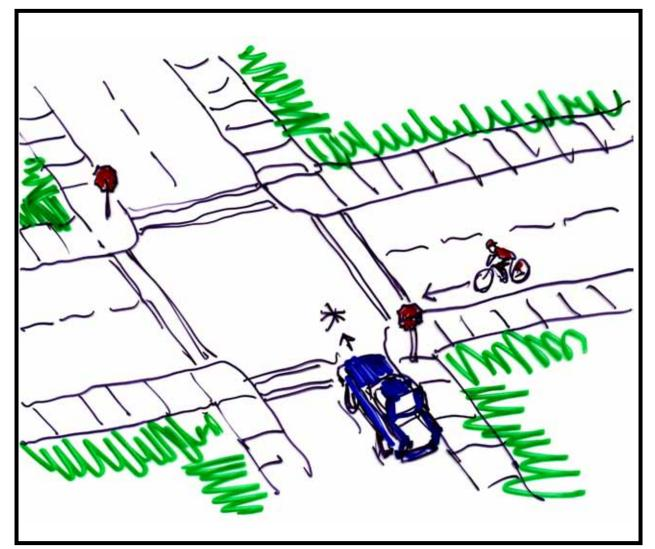


- ☞ Serious or fatal injuries: 20%
- Bicyclist age:
 < 10 yrs: 40%
 10-14 yrs: 30%

- Speed limit:
 25mph: 30%
 30-40mph: 40%

DRIVE OUT AT STOP SIGN

Motorist drives out at stop sign, hits bicyclist; 60% bicyclists riding against traffic (either on or off road)




- ☞ % of car/bike crashes: 9.3%
- ☞ Serious or fatal injuries: 10%

Bicyclist age:
 < 10 yrs: 7%
 10-14 yrs: 25%

- Daylight 80%
- Speed limit:
 25mph: 25%
 30-40mph: 60%

INTERSECTION RIDE OUT (OTHER)

Bicyclist rides into intersection, failing to yield.

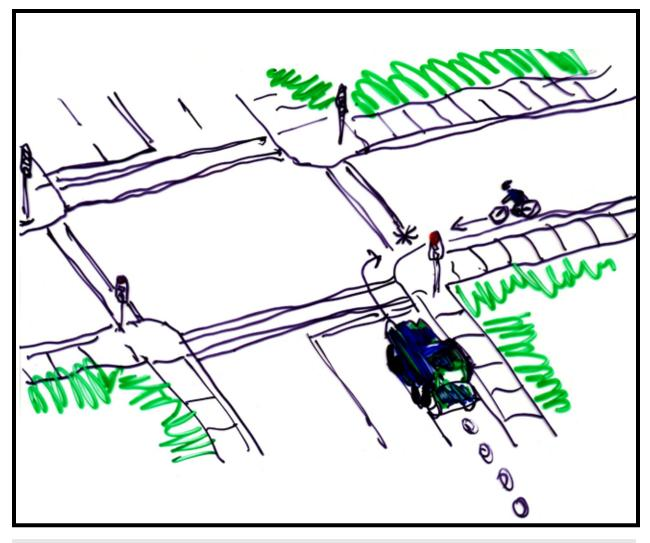


- ☞ Serious or fatal injuries: 16%
- Bicyclist age:
 < 10 yrs: 20%
 10-14 yrs: 35%
- Daylight 80%

 Traffic lanes: 2-3: 55% 4+: 36%
 Speed limit: 25mph: 25% 30-40mph: 60%

MOTORIST RIGHT ON RED

Driver turns right at red light, hits wrong-way bicyclist (80%); 45% of bicyclists in marked crosswalk

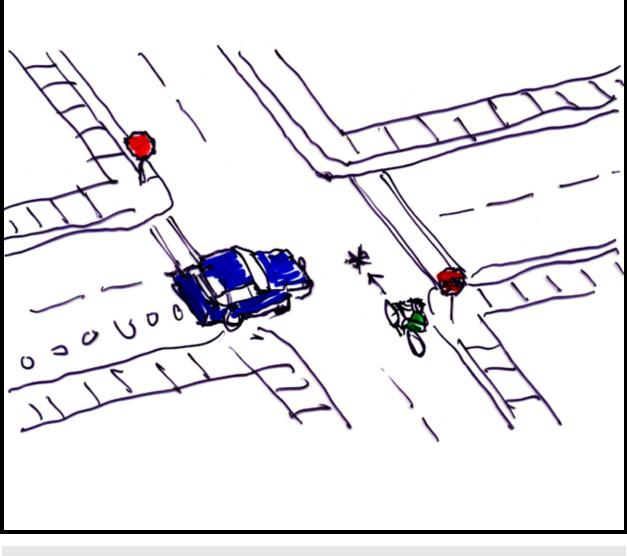


- ☞ Serious or fatal injuries: 6%
- Bicyclist age:
 < 10 yrs: 5%
 10-14 yrs: 40%

- 🖝 Daylight 80%
- Traffic lanes:
 5+: 50%
- Speed limit: 30-50mph: 85%

RIDE OUT AT STOP SIGN

Bicyclist ride past stop sign or flashing red light




- % of car/bike crashes: 10%
- ☞ Serious or fatal injuries: 23%
- Bicyclist age:
 < 10 yrs: 30%
 10-14 yrs: 35%
- Daylight 80%

- Traffic lanes:
 2: 86%
- Speed limit:
 25mph: 30%
 30-40mph: 55%

BICYCLIST LEFT TURN IN FRONT OF MOTORIST

Both parties going same direction, bicyclist fails to yield



- ☞ Serious or fatal injuries: 28%
- Bicyclist age:
 < 10 yrs: 20%
 10-14 yrs: 45%
- Daylight 85%

- Traffic lanes: 2: 70%
- Speed limit:
 25mph: 25%
 30-40mph: 40%